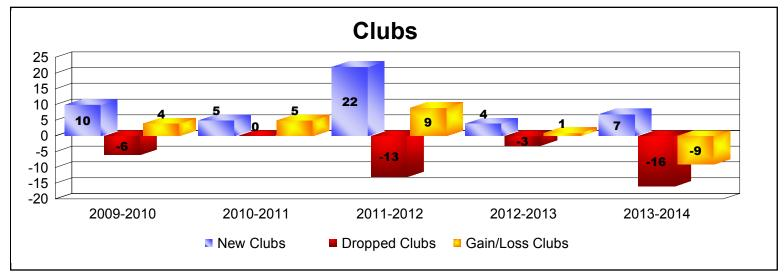
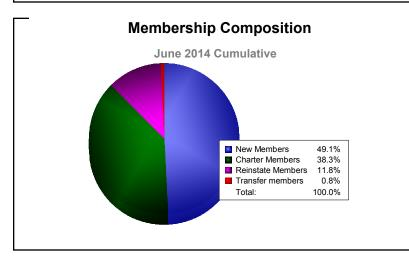
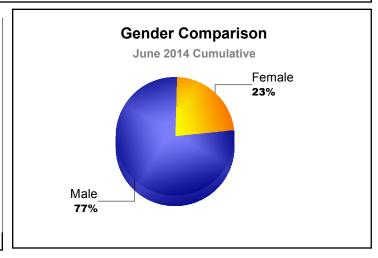
District 315A2 As of June 2014 Cumulative

| Year | New Clubs | Dropped Clubs | Gain/ Loss Clubs | New Members | Charter Members | Reinstate Members | Transfer Members | Total Member Added | Total Members Dropped | Gain/ Loss Members |
|-----------|--------------|------------------|------------------------|----------------|--------------------|----------------------|---------------------|--------------------------|-----------------------------|--------------------------|
| 2009-2010 | 10 | -6 | 4 | 374 | 284 | 225 | 69 | 952 | -562 | 390 |
| 2010-2011 | 5 | 0 | 5 | 255 | 139 | 105 | 51 | 550 | -317 | 233 |
| 2011-2012 | 22 | -13 | 9 | 1454 | 462 | 195 | 876 | 2987 | -1240 | 1747 |
| 2012-2013 | 4 | -3 | 1 | 120 | 102 | 10 | 7 | 239 | -541 | -302 |
| 2013-2014 | 7 | -16 | -9 | 233 | 182 | 56 | 4 | 475 | -1107 | -632 |
| Average | 10 | -8 | 2 | 487 | 234 | 118 | 201 | 1041 | -753 | 287 |









MBR0065 Page 1 of 1 9/2/2014 12:30:19PM